

medicina intensiva



http://www.medintensiva.org/

ORIGINAL ARTICLE

Intensivists' perceptions and attitudes towards infectious diseases management in the ICU: An international survey



A. Roshdy a,b,鼓, A.S. Elsayedc, A.S. Salehd

- ^a Intensive Care Unit, North Middlesex University Hospital, London, UK
- ^b Critical Care Medicine Department, Faculty of Medicine, Alexandria University, Alexandria, Egypt
- ^c Intensive Care Unit, King Fahd Military Medical Complex, Dhahran, Saudi Arabia
- ^d Alhayat Clinic, Edku, el-Beheira, Egypt

Received 16 April 2021; received in revised form 8 June 2021; accepted 19 June 2021

KEYWORDS

Antimicrobial stewardship; Antimicrobial therapy; Infection; Intensive Care Unit; Low- to middle-income countries; Survey; Infectious diseases training; Defensive medicine

Abstract

Objective: Exploring infectious diseases (ID) practice in Intensive Care Unit (ICU) to identify gaps and opportunities.

Design: Online international survey (PRACT-INF-ICU) endorsed by the ESICM and open from July 30, 2019 to October 19, 2019.

Setting: International study conducted in 78 countries.

Participants: Physicians working in ICU.

Interventions: None.

Main variables of interest: Practice variations were assessed according to respondents' countries income class, training, and years of practice. Univariate and multivariate ordinal logistic regression were used to estimate associations between respondents' characteristics and their perceptions regarding adequacy of training.

Results: 466 intensivists with a median practice of 10 years (interquartile range, 5–19) completed the survey. A third reported no antimicrobial stewardship program and 40% had no regular microbiological rounds in their ICUs. Intensivists were mostly the decision makers for the initial antimicrobial therapy which in 70% of cases were based on guidelines or protocols. Non-ICU expertise were sought more frequently on reviewing (48/72 h, culture adjustment and discontinuation in 32%, 39% and 21% respectively) rather than antimicrobial therapy initiation (16%). Only 42% described ID training as adequate. Multivariate ordinal logistic regression showed that low- to middle-income countries (OR: 0.41, 95% CI: 0.28–0.61), ICU practice ≤10 years (OR: 0.55, 95% CI: 0.39–0.79), and dual training with anaesthesia (OR: 0.52, 95% CI: 0.34–0.79) or medicine (OR: 0.49, 95% CI: 0.32–0.76) were associated with less training satisfaction.

E-mail address: ashraf.roshdy@nhs.net (A. Roshdy).

[†] Parts of this report were presented at the 33rd annual congress of the European society of intensive care medicine (LIVES DIGITAL 2020), 5–9 December 2020.

^鼓 Corresponding author.

Conclusion: ID practice is heterogeneous across ICUs while antimicrobial stewardship program is not universally implemented. From intensivists' perspective, ID training and knowledge need improvement.

© 2021 Elsevier España, S.L.U. y SEMICYUC. All rights reserved.

PALABRAS CLAVE

Administración de antimicrobianos: Terapia antimicrobiana; Infección: Unidad de cuidados intensivos: Países de ingresos bajos a medianos; Encuestas; Capacitación en enfermedades infecciosas; Medicina defensiva

Percepciones y actitudes de los intensivistas hacia el manejo de enfermedades infecciosas en la UCI: una encuesta internacional

Resumen

Obietivo: Explorar la práctica de enfermedades infecciosas (EI) en unidad de cuidados intensivos (UCI) para identificar lagunas y oportunidades.

Diseño: Encuesta internacional online. ÿmbito: Estudio internacional.

Participantes: Médicos que trabajan en UCI.

Intervenciones: Ninguna.

Principales variables de interés: Las variaciones de la práctica se evaluaron de acuerdo con la clase de ingresos de los países encuestados, la formación previa y los años de práctica. Se utilizaron análisis de regresión logística ordinal para estimar las asociaciones entre las características de los encuestados y sus percepciones con respecto a la adecuación de la capacitación. Resultados: Cuatrocientos sesenta y seis intensivistas completaron la encuesta. Un tercio de los intensivistas informó que no tenía un programa de optimización de antimicrobianos y el 40% no tenía rondas microbiológicas regulares en su UCI. Los intensivistas eran mayoritariamente los iniciadores de la terapia antibiótica inicial que en el 70% de los casos estaba basada en guías clínicas y protocolos. La regresión logística ordinal multivariante mostró que los países de ingresos bajos a medianos (OR: 0,41; IC del 95%: 0,28-0,61), práctica en la UCI <10 años (OR: 0,55; IC del 95%: 0,39-0,79) y entrenamiento dual con anestesiología (OR: 0,52; IC del 95%:0,34-0,79) o medicina (OR: 0,49; IC del 95%: 0,32-0,76) se asociaron con una menor satisfacción con la capacitación en El.

Conclusiones: La práctica en El es heterogénea en todas las UCI, mientras que el programa de optimización de antimicrobianos no se implementa universalmente. Desde la perspectiva de los intensivistas, es necesario mejorar la formación y el conocimiento en El.

© 2021 Elsevier España, S.L.U. y SEMICYUC. Todos los derechos reservados.

Introduction

Half of patients in Intensive Care Units (ICU) suffer infection while 30% die secondary to it. Both ICU-acquired infection and antibiotic resistance are associated with an increased risk of death. 1 It follows that 70% of ICU patients are receiving antimicrobial therapy (AMT) representing a burden to healthcare costs, predisposing to antimicrobial resistance (AMR) and worsening patients' outcome. 1,2 AMR is more prevalent in low- to middle-income countries (LMICs) than high-income countries (HICs) and feared to cause millions of deaths by 2050.2

Antimicrobial stewardship programme (ASP) is a mean of limiting AMR while improving patients' outcome. It is defined as "the coordinated interventions designed to improve and measure the appropriate use of AMT by promoting the selection of the optimal drug regimen including dosing, duration of therapy, and route of administration". It is recommended as a core competency for intensivists and for all ICUs integrating clinicians, pharmacists, infectious disease

(ID) physicians and clinical microbiologists (CM) into one multidisciplinary team. 3,4

Understanding ICU ID practice remains essential for identifying gaps and opportunities, but is generally lacking. We conducted an international online survey (PRACT-INF-ICU) to explore from intensivists' perspective; (1) the practice of ID in the ICU, (2) their satisfaction with ID training, and (3) the impact of defensive medicine on ICU ID practice. Variability in responses were explored regarding settings (HICs vs LMICs), background training and experience.

Methods

Survey design

PRACT-INF-ICU was an international cross sectional descriptive and analytical internet-based open survey of intensivists. The questionnaire was developed by the survey steering committee then pre-tested for clarity, reliability and validity by 2 non-experts and 2 ICU ID experts. It gained

approval by the infection section of the European Society of Intensive Care Medicine (ESICM) then endorsed by the ESICM research committee.

The survey consisted of 26 closed and open-ended questions, including Likert scales and adaptive questioning, divided into 4 sections; (1) respondents' characteristics (questions 1–9), (2) practice of ID management (questions 10–20), (3) respondents' perceptions regarding adequacy of training (questions 21–24), and impact of defensive medicine on AMT (questions 24 and 25) in addition to a free text annotation (eAppendix-1 in the Electronic Supplementary Material [ESM]).

Survey dissemination

The survey used an online platform (SurveyMonkey®; California, USA) from July 30, 2019 to October 19, 2019 (82 days). It was displayed on the survey page of the ESICM website. ESICM infection section sent 2 invitation emails to all members. Two authors (AR and AE) shared invitations through social media (Facebook and LinkedIn) targeting ICU doctors. All invitations and the ESICM page included a link to the survey page.

The survey was administered anonymously, and the Internet protocol (IP) addresses and identity information were not collected. Unique visitors were determined via IP address but no cookies were used to assign a unique user identifier. IP addresses were not used to identify duplicate entries. The survey consisted of 4 pages (page 1; questions 1–4, page 2; questions 5–9, page 3; questions 10–25 and page 4; question 26). Respondents were able to change their answers on any page until they completed the survey. Completeness check was displayed as question number/total questions. Submitted data were exported as excel spreadsheet and one copy will be kept in ESICM archives for 5 years (accessible only by ESICM employees and protected by its network security system).

The survey was voluntary with no incentives for respondents, and consent was implied by participation. Ethical approval was not required due to the anonymous voluntary nature of the study. This report was constructed according to the Checklist for Reporting Results of Internet E-Surveys (CHERRIES) guidelines (eAppendix-2, ESM).⁵

Statistical analysis

Only completed surveys were included in the final analyses. Descriptive statistics are presented as either percentage or median (interquartile range [IQR]), as appropriate. Imputation of missing data was not performed. For descriptive statistics, valid percentages (i.e., not including missing data) were used. Comparisons between categorical data were done by chi-square test or Fisher's exact test, as appropriate. Mann–Whitney \boldsymbol{U} test was used for continuous data.

Practice variations were assessed according to respondents' countries income class (HICs versus LMICs), background training (critical care only, anaesthesia and critical care, or medicine and critical care), and years of practice (categorized as; more experienced [>10 years] or less experienced [<10 years]). Respondents' countries income classes

were according to the 2019 gross national income per capita using thresholds defined by the World Bank atlas method.⁶

To estimate associations between respondents' characteristics and their perceptions regarding adequacy of training, we utilized the ordinal logistic regression (OLR) where the five-point Likert-type responses ('strongly agree' is the highest response) as the dependent variable. Only characteristics that had a p value <0.1 in the univariate analysis were included in the multivariate analyses. OLR results are given as cumulative odds ratios (ORs) and 95% confidence intervals (CIs). Reported p values are 2-sided and a p value <0.05 was considered statistically significance. The statistical analysis was performed using SPSS® version 21.0 (IBM).

Results

Respondents' characteristics

The survey was initiated by 561 respondents from 82 countries. Four respondents were not ICU physicians and were excluded. Among the remaining 557 respondents, 446 (83.7%) completed the survey (eTable 1, ESM) from 74 countries (eFig. 1) including 26 respondents from Spain. Respondents were from Europe (58.8%), Asia (23%), Africa (6%), South America (5.4%), North America (3.4%), and Oceania (3.4%), including 34.3% from LMICs. They were divided nearly equally into those trained solely in Critical Care Medicine (CCM), or dually along with medicine or anaesthesia (30.3%, 35.6% and 30.5% respectively). The median duration of clinical practice was 10 years (IQR, 5–19), and 77% were working in mixed ICUs (Table 1).

Knowledge about hospitals' microbiological diagnostic capabilities: (eTable 2, ESM)

Two-thirds of respondents reported good knowledge of their hospitals' microbiological diagnostic capabilities, which was lower in LMICs compared to HICs (54% vs 73%, p < 0.001), and among less experienced compared to more experienced intensivists (57% vs 76%, p < 0.001).

Initial AMT decision: (Fig. 1 and eTable 3, ESM)

The majority (70%) of intensivists based their initial AMT decision on guidelines and protocols. An expert opinion within 1 hour was available for 83% of them, yet less frequently in LMICs than HICs (73% vs 88%, p < 0.001). Initial AMT decision was almost always done by intensivists while non-ICU specialities were less frequently involved (35%, 33.9% and 17.6% for ID specialities, microbiologists, and pharmacists, respectively). Only 22% of intensivists frequently sought non-ICU opinion (>50% of cases), which was less likely for more experienced than less experienced intensivists (18% vs 26%).

Characteristic	All(<i>N</i> = 466)	HICs(<i>N</i> = 306)	LMICs(N = 160)	р
Continent, n (%)				
Africa	28 (6)	0 (0)	28 (17.5)	
Asia	107 (23)	44 (14.4)	63 (39.4)	
Europe	274 (58.8)	239 (78.1)	35 (21.9)	
North America	16 (3.4)	5 (1.6)	11 (6.9)	<0.001
Oceania	16 (3.4)	16 (5.2)	0 (0)	
South America	25 (5.4)	2 (0.7)	23 (14.4)	
Years of practice, median (IQR)	10 (5–19)	10 (5–20)	8 (5–18)	0.045
ESICM membership, n (%)				
Member of ESICM	309 (66.3)	232 (75.8)	77 (48.1)	
Member of infection section	181 (38.8)	136 (44.4)	45 (28.1)	
Not a member of infection section	128 (27.5)	96 (31.4)	32 (20)	<0.001
Not a member of ESICM	157 (33.7)	74 (24.2)	83 (51.9)	
Training, n (%)	4.44 (20.2)	70 (25.0)	(2 (20 0)	
Critical Care as sole specialty	141 (30.3)	79 (25.8)	62 (38.8)	
Dual Anaesthesia & Critical Care	166 (35.6)	122 (39.9)	44 (27.5)	0.013
Dual Critical Care & Medicine	142 (30.5)	95 (31)	47 (29.4)	0.013
Other	17 (3.6)	10 (3.3)	7 (4.4)	
ICU time, <i>n</i> (%)				
Full time	356 (76.4)	247 (80.7)	109 (68.1)	0.000
Part time	110 (23.6)	59 (19.3)	51 (31.9)	0.003
Hospital type, n (%)				
University/teaching hospital	295 (63.3)	205 (67)	90 (56.3)	
Public non-teaching hospital	92 (19.7)	75 (24.5)	17 (10.6)	
Private hospital	77 (16.5)	25 (8.2)	52 (32.5)	<0.001
Other	2 (0.4)	1 (0.3)	1 (0.6)	
	2 (0.7)	1 (0.5)	1 (0.0)	
Hospital beds, n (%)	(4 (42.7)	27 (0.0)	27 (22 4)	
<200	64 (13.7)	27 (8.8)	37 (23.1)	
200-499	187 (40.1)	121 (39.5)	66 (41.3)	<0.001
500-999	136 (29.2)	99 (32.4)	37 (23.1)	-0.001
>1000	79 (17)	59 (19.3)	20 (12.5)	
Critical care beds, n (%)				
≤10 beds	91 (19.5)	65 (21.2)	26 (16.3)	
11–15	65 (13.9)	45 (14.7)	20 (12.5)	
16-20	67 (14.4)	49 (16)	18 (11.3)	0.111
21–24	49 (10.5)	33 (10.8)	16 (10)	
>24	194 (41.6)	114 (37.3)	80 (50)	
ICU type, n (%)				
Medical ICU	55 (11.8)	29 (9.5)	26 (16.3)	
Surgical ICU	27 (5.8)	18 (5.9)	9 (5.6)	
Neuro-ICU	6 (1.3)	4 (1.3)		
		` '	2 (1.3)	0.029
Cardiac/Cardiothoracic ICU	13 (2.8)	7 (2.3)	6 (3.8)	
Paediatric ICU	8 (1.7)	2 (0.7)	6 (3.8)	
Mixed ICU	357 (76.6)	246 (80.4)	111 (69.4)	

HICs, high-income countries; LMICs, low- and middle-income countries; IQR, interquartile range; ESICM, European Society of Intensive Care Medicine; ICU, Intensive Care Unit.

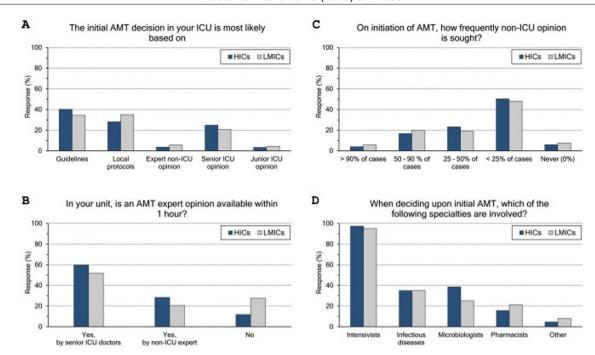


Figure 1 Practice of initial antimicrobial therapy (AMT) decision. ICU, Intensive Care Unit; HICs, high-income countries; LMICs, low- and middle-income countries.

ASP and ID specialists' rounds: (Fig. 2 and eTable 4, ESM)

Two-thirds of intensivists reported having ASP in their units and 40% had no regular rounds by ID specialists'. ASP was less reported in LMICs than HICs (62% vs 68%, p = 0.015), and 10% of the less experienced intensivists did not know whether they have ASP in their unit or not.

Perceptions regarding the need of non-ICU expertise: (Fig. 2 and eTable 5, ESM)

Intensivists felt a greater need for non-ICU expertise on reviewing AMT (48/72 h review: 32%, adjustment to culture: 39% and AMT discontinuation: 21%), however 20% never requiring non-ICU expertise. More experienced intensivists reported significantly less need for non-ICU expertise and 29% of them never asking for such expertise. Only 11% of intensivists with background training in anaesthesia never required non-ICU expertise compared to 26% with medical training background.

Intensivists were more probably asking for expert non-ICU opinion for immunocompromised patients (63%), central nervous system infections (49%), non-surgical soft tissue infection (41%), followed by abdominal sepsis, blood stream and surgical site infections. For bacterial infections, the more resistant the organism, the more often intensivists asked for external advice (55%, 43% and 25.5% of panresistant, extended-resistant and multi-resistant organisms, respectively). In general, intensivists were most likely to ask for secondary opinion when facing resistant bacterial infections than fungal (32%) or viral ones (27%). The more experienced intensivists and those with sole CCM training or

dually with medicine were less likely asking for second ID opinion.

Adequacy of training: (Fig. 3 and eTable 6, ESM)

Only 42% of intensivists agreed the level of knowledge and training in ID in their countries is adequate. Satisfaction was significantly lower in LMICs compared to HICs (29% vs 51%, p < 0.001) and in less experienced compared to more experienced intensivists (36% vs 51%, p < 0.001). Doctors trained in CCM as sole specialty are more satisfied with ID training than doctors trained dually along with anaesthesia or medicine (56%, 39% and 36%, respectively). Almost all respondents (96%) thought there is a need for more training to decrease AMR (85%), improve patients' outcome (79%), and decrease cost (64%).

Univariate OLR analysis showed that income class, practice years, background training, CCM working time, and ESICM membership were associated with respondents' perspective regarding adequacy of training. Multivariate analysis showed that LMICs (cumulative odds ratio [OR]: 0.41, 95% CI: 0.28−0.61), practice years ≤10 years (OR: 0.55, 95% CI: 0.39−0.79), and dual CCM training with anaesthesia (OR: 0.52, 95% CI: 0.34−0.79) or medicine (OR: 0.49, 95% CI: 0.32−0.76) were independently associated with less ID training satisfaction (Table 2).

Impact of defensive medicine on AMT: (Fig. 3 and eTable 7, ESM)

The majority (71%) of respondents agreed that medicolegal issues and defensive medicine are impacting AMT prescription which was higher in LMICs than HICs (77.5% vs.67.6%). Defensive practices reduce the threshold to prescribe antibi-

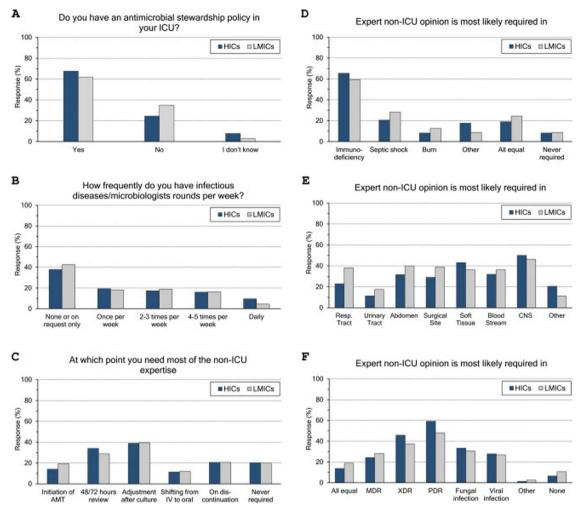


Figure 2 Antimicrobial stewardship programme implementation (A), infectious diseases specialists' rounds per week (B), and respondents' perceptions regarding their need of non-ICU expertise (C-F). ICU, Intensive Care Unit; HICs, high-income countries; LMICs, low- and middle-income countries; IV, intravenous; AMT, antimicrobial therapy; CNS, central nervous system; MDR, multidrugresistant; XDR, extensively drug-resistant; PDR, Pandrug-Resistant.

	Univariate analysis		Multivariate analysis	
	OR (95% CI)	p	OR (95% CI)	р
Income Class (LMICs)	0.40 (0.28-0.57)	<0.001	0.41 (0.28-0.61)	<0.001
Background training				
Anaesthesia & Critical Care	0.57 (0.38-0.86)	0.007	0.52 (0.34-0.79)	0.002
Medicine & Critical Care	0.55 (0.36-0.84)	0.006	0.49 (0.32-0.76)	0.002
Practice years (≤10 years)	0.51 (0.36-0.71)	<0.001	0.55 (0.39-0.79)	0.001
ICU time (part time)	0.56 (0.38-0.83)	0.004	0.71 (0.47-1.08)	0.106
ESICM membership (not member)	0.58 (0.41-0.82)	0.002	0.83 (0.57-1.22)	0.349

otics (55%), and leads to more antibiotic combinations (43%), longer courses (44%), less frequent de-escalation (ADE) (46%) and seeking non-ICU expertise (21%).

Discussion

Our survey highlights shortfalls and heterogeneity in managing infectious diseases in the ICU. ASPs are variously

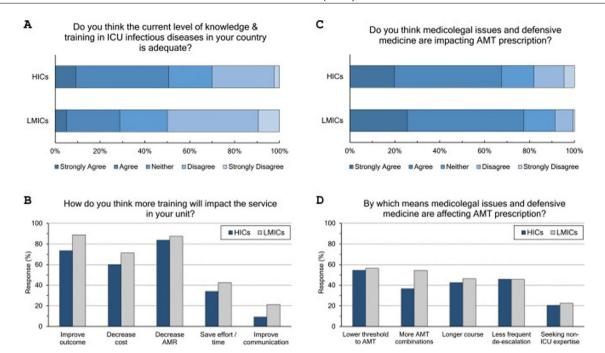


Figure 3 Respondents perceptions regarding the adequacy of training in infectious diseases (A and B) and the impact of defensive medicine on AMT (C and D). ICU, Intensive Care Unit; HICs, high-income countries; LMICs, low- and middle-income countries; AMT, antimicrobial therapy; AMR, antimicrobial resistance.

implemented and intensivists reported a need for more ID education.

ASP aims to reduce AMT exposure and to improve patients' outcomes. Despite valued by most intensivists, ASP implementation remains short. In 2012, it was applied in just 58% of hospitals worldwide, with significant variability in policies, strategies, priorities and programmes maturity. ASP can vary within the single hospital and while our survey focusses on ICU settings, it draws a similar picture to other hospital settings (1/3 of intensivists reported no ASP). Even in developed countries, less than half of French intensivists were aware of ASP, and only 74% of Canadian intensivists reported ASP in their institutions. A Spanish survey indifferently showed ASP to be implemented nationally in only 37% of ICUs. 10

It is becoming crucial to study the barriers impeding ASP in the ICU. While some are shared across all healthcare settings (e.g., funds, staffing, clinicians' resistance and lack of data technology), others remain ICU specific. Most importantly may be the lack of ICU specific ASP studies and guidance.4 Furthermore, conflicts can arise between intensivists' goals (patient cure) and some perceived ASP targets (AMT use or cost). A local leadership within the ICU can mitigate most conflicts, compensate for staff shortage and provide the support needed for a successful, sustainable and effective ASP. ICU ID champions were shown also to be associated with better ASP implementation. In this context, it is noteworthy the high participation of Spanish intensivists in their units' ASP programmes. 10 Such training in addition to participation in audits and research can provide better insight and unify goals (e.g., drug toxicity, AMR and longterm impact).4 However, auditing and feedback are known to be among the least applied ASP measures. Last, tele-ASP

can be the answer for smaller and remote units suffering staff or expertise shortage.

Heterogeneity in ICU ID/ASP practice is not new to report, and our survey is another confirmation. 9,11 LMICs intensivists are less exposed to ASP, have less expert opinion and declared greater knowledge gap and need for training. This may reflect inadequate training or be institutional in origin (e.g., part-time work, smaller or private hospitals, less administrative awareness, lack of data technology and auditing culture). ASP was previously shown to be implemented in only 12% of African versus 77% of European hospitals. While limited access to AMT risks higher mortality, it also limits choices and proper usage. This should raise global concerns as ID and AMR are difficult to contain and a local substandard practice can progress easily across borders.

Despite the availability of expert opinion, intensivists preferred a protocolized over a personalized approach when initiating AMT. An independent AMT prescribers should be able to recognize the need for expertise and co-operate as appropriate. ¹² However, routine ID consultation is practiced in only 11% of Italian ICUs. ¹³ In Spain, the reference expert is intensivist or anaesthesiologist in 91% of ICUs compared to ID specialist in only 7%. ¹⁰ Lack of expertise risks prescribing higher tier and broader spectrum antibiotics due to diagnostic uncertainty and higher risk of deterioration in the critically ill. ¹⁴

While adherence to guidelines is one of the ASP goals, AMR may spread fast and guidelines become outdated. ¹⁵ Furthermore, guidelines are usually issued in HICs reflecting different resources, staffing, training, and AMR patterns. ¹⁶ The American Thoracic Society (ATS) acknowledged better AMT optimization through individualization rather than

rigid guidelines adherence.4 One observational work suggested adherence to guidelines may be associated with increased mortality. 17 If local AMR is monitored, Individualized AMT can be preferred (e.g. hospital acquired infections).4 ICUs are sometimes exempt from AMT restriction (an ASP intervention) while surveillance cultures can further blur the boundaries between colonization and infection.^{4,8} Novel AMT methods may prove challenging for inexperienced prescribers (e.g., therapeutic drug monitoring [TDM], pharmacokinetics/pharmacodynamics [PK/PD] concept, continuous/extended infusion, nebulized AMT). Holding AMT in stable patients had also been suggested but needs expert support, monitoring and rapid diagnostic tests. 18 For all the aforementioned reasons, and while guidelines can provide the minimal satisfactory standard, and unless ICU senior team has a high level of expertise, the role of pharmacist and ID specialists remains indispensable for a tailored management, however difficult to achieve.

Review and ADE usually follow 48–72 h after AMT initiation. Such refinement is a precision decision: Individualizing AMT based on microbiological results, imaging and clinical course. In the present survey, intensivists sought non-ICU expertise more frequently on reviewing compared to initiation. However, the practice remained modest in best description (48/72 h review, adjustment to culture and discontinuation in 32%, 39% and 21% respectively). The DIANA study already showed ADE to be an exceptional ICU practice (16% of cases). ¹⁴ Feedback during AMT review represents an ASP learning strategy and we can point up here a lost educational opportunity. However, a meta-analysis demonstrated no impact of feedback on ICU mortality despite reduction of AMT use. ¹⁹

Traditional microbiological results are usually available 12–72 h after AMT initiation. Molecular diagnostic tests provide faster identification of the causative micro-organism and, possibly, antibiotic susceptibility (e.g., genetic testing). If applied along with ASP, such tests can improve mortality while reducing AMT use, costs, toxicity and resistance. Only two-thirds of respondents reported good knowledge about hospitals' microbiological diagnostic capabilities, which was even lower in LMICs, and for the less experienced. Such inadequate understanding, may hinder a proper initial timely testing and make subsequent review harder. Our findings suggest the need for proper orientation of such new technology.

Collaboration between ID specialists and intensivists may impact patients' outcome. 21-23 A previous survey highlighted the intensivists' inclination for expert opinion especially where ASP is not in place. However, a considerable percentage of respondents in our work reported the absence of regular ID rounds and variable need for non-ICU expertise according to the settings, background training, and expertise. The involvement of ID specialist in managing Staphylococcus aureus bacteraemia²⁴ and candidemia²⁵ were previously shown to be associated with reduction in AMT duration and mortality. However, only one-third of respondents think blood stream or fungal infections require non-ICU expertise. Again, only a quarter considered consultation for viral infections. Taking into account the diagnostic and therapeutic complexity of those infections, we are not sure if the answers reflect an appropriate level of knowledge. To note that only 20% of UK ICUs had intensivists with special interest in fungal diseases. ²⁶ This situation may get worse with the emergence of new infections, increasingly complex AMR and the introduction of novel AMT and microbial tests.

AMR awareness and strengthening knowledge (through training and research) are 2 of 5 objectives of the 2015 WHO global action plan on AMR. The Both AMR and ASP were recommended as CCM core training competencies. However, only 42% of intensivists consider their ID training and knowledge adequate. Multivariate analysis showed that LMICs, practice $\leq\!10$ years, and dual CCM training with anaesthesia or medicine to be independently associated with less training satisfaction. Nevertheless, the insight of a knowledge gap is positive considering previous reports showing absent acknowledgement of the problem. 28,29

Competencies recommended by ICU societies^{30,31} are becoming short to meet the evolving threat of ID and AMR (e.g., COVID-19) and generally lack an updated detailed cover for ICU ID specificities. The 'Competency-Based Training in Intensive Care Medicine in Europe' (CoBaTrICE) comprises 4 ID/AMT competencies addressing microbiological sampling, managing sepsis, AMT and infection control. 32 UK, USA and China issued also their national recommendations covering a variety of AMT, microbial testing, infection control and management. 31,33,34 However, they remain generally missing in LMICs. Intensivists act usually as independent prescribers and should be able to fulfil the 35 competencies recommended by the European Society of Clinical Microbiology and Infectious Diseases (ESCMID). 12 More recently, an ATS workshop recommended ASP as a core ICU competency. 4 Pragmatically, 2 tiers of knowledge may be needed: Basic knowledge for every intensivist, and more advanced one for ID-subspecialised intensivists leading ASP, ID research and education. Alternatively, focused ASP training can be implemented when ID expertise is absent (e.g., LMICs). Integrating ID/ASP into daily ICU rounds can improve knowledge and awareness while setting ASP as a daily practice. 4 Dual ID and ICM training was also proposed. 35

CCM is a multi-disciplinary specialty where diversity and inclusiveness are considered points of strength. Even in developed and closely related countries (e.g., European Union), the training pathways for intensivists are not unified.³⁶ Classically, intensivists are initially trained as anaesthetists or internists (or in any medical subspecialty) before acquiring CCM as super-specialty. Less frequently, CCM is a standalone training. Our data show that intensivists trained solely in CCM are seeking generally less non-ICU expertise and follow more personalized approach on initiating AMT. They are also more confident to manage multi-resistant bacterial and viral infections and slightly more satisfied with their ID training. These findings may reflect more profound practical and theoretical ID training for doctors solely trained as intensivists. In this context, Vidal-Cortés et al. showed that CCM trainees in Spain to have more scheduled time in ID units compared to anaesthetic trainees. 10 The different training pathways recently raised concerns about the flexibility of intensivists' movement across Europe in view of the COVID-19 pandemic.³⁶ We hope our survey by shedding lights on the ICU ID practice can help reforming and unifying ICU ID training.

The fear of missing a causative pathogen leading to adverse outcome is a drive for excessive AMT rather than knowledge deficit. Such fear from legal liabilities (i.e., defensive medicine) is emerging to impact practice by the mean of unnecessary referrals, unnecessary tests/prescriptions and avoiding high risk procedures.³⁷ In the AntibioLegalMap survey, 75% of ID and CM specialists reported engagement in some form of defensive behaviour. 38 71% of intensivists in our survey admitted a defensive attitude by lowering the threshold to start AMT, or by prescribing longer courses or combinations of AMT (55.2%, 43.8% and 42.7% respectively). Certain defensive behaviours (e.g., over prescription or unnecessary invasive procedures) impose risks to patients, while others (e.g., referral to more specialized physicians) might improve quality of care.³⁷ However, only 21% of respondents think defensive behaviour would lead to seeking non-ICU expertise. Furthermore, AMT may wrongly become a substitute for source control interventions reflecting inadequate awareness of the AMT associated harms.

We admit many limitations of our work. Surveys are subject to "response bias" with possible discrepancies between what is self-reported and actual practice. Despite our aim was to explore the intensivists' insight and opinion, we appreciate microbiologists, ID doctors or pharmacists may have a different point of view and probably better insight for some aspects of the questionnaire. The survey was focused on the practice of ID in the ICU; however, we did not revisit more complex principles like therapeutic drug monitoring and pharmacodynamics/pharmacokinetics which may be of interest as standalone survey.

A point of strength is the number of survey responders; however, the target population remains much bigger. Furthermore, there may be "a participation bias" where ID-interested intensivists more likely to participate. Most respondents were from either Europe or Asia and the results might be more representative of these regions. Furthermore, the survey targeted intensivists as persons rather than being institutional, so some respondents may be practicing in the same unit and answers were skewed. Despite these limitations, the diversity of respondents' countries, settings, experience and training are positive points and we believe our data are clearly highlighting a practice variability and gap of knowledge when managing ID in the ICU worldwide.

Conclusions

Infectious diseases practice is heterogeneous across ICUs underscoring the need for a common set of minimal standards. Intensivists feel the need to improve their ID training and knowledge. Such need is more evident in certain settings such in LMICs, but also for part time and less experienced intensivists. In contrast, doctors with CCM as sole training were more satisfied with ID training. This raises the point for a minimal standard set for ID CCM training. There is also a need to issue ICU specific ASP guidance while encouraging a more precise ID approach.

Authors' contributions

AR and AE designed and disseminated the survey questionnaire, AS reviewed the questionnaire for intellectual content and is responsible for the statistical analysis. AR and AS wrote the first draft. All authors critically revised the manuscript. All authors read and approved the final manuscript.

Conflict of interest

Ashraf Roshdy declares owning shares in Astra Zeneca, Pfizer and Merk pharmaceutical companies. He gave also unpaid lecture for Pfizer Company. Ahmad Sabry Saleh and Ahmad Samy Elsayed declares no conflict of interest.

Funding

This research did not receive any specific grant from funding agencies in the public, commercial, or not-for-profit sectors.

Acknowledgements

This survey was endorsed by the European Society of Intensive Care Medicine (ESICM). The participation of intensivists from around the globe in the survey, without financial incentive, is acknowledged gratefully. The authors are indebted to thank Prof. Pedro Povoa and Dr. Andrew Conway Morris (from the infection section of the ESICM) for reviewing the survey questionnaire and for their continued support and guidance. We also thank Ms. Sherihane Bensemmane (ESICM research office) for her valuable support in creating and promoting the online survey; Dr. Ferial Moursi for the critical review of the questionnaire and Dr Jeronimo Moreno-Cuesta for his revision of the final draft.

Appendix A. Supplementary data

Supplementary data associated with this article can be found, in the online version, at doi:10.1016/j.medin. 2021.06.006.

References

- Vincent JL, Sakr Y, Singer M, Martin-Loeches I, Machado FR, Marshall JC, et al. Prevalence and outcomes of infection among patients in intensive care units in 2017. JAMA. 2020;323:1478-87.
- 2. Laxminarayan R, Van Boeckel T, Frost I, Kariuki S, Khan EA, Limmathurotsakul D, et al. The Lancet Infectious Diseases Commission on antimicrobial resistance: 6 years later. Lancet Infect Dis. 2020;20:e51-60.
- 3. Barlam TF, Cosgrove SE, Abbo LM, MacDougall C, Schuetz AN, Septimus EJ, et al. Implementing an Antibiotic Stewardship Program: guidelines by the Infectious Diseases Society of America and the Society for Healthcare Epidemiology of America. Clin Infect Dis. 2016;62:e51–77.
- 4. Wunderink RG, Srinivasan A, Barie PS, Chastre J, Dela Cruz CS, Douglas IS, et al. Antibiotic Stewardship in the Intensive Care Unit. An Official American Thoracic Society Workshop Report in

- Collaboration with the AACN, CHEST, CDC, and SCCM. Ann Am Thorac Soc. 2020;17:531–40.
- Eysenbach G. Improving the quality of Web surveys: the Checklist for Reporting Results of Internet E-Surveys (CHERRIES). J Med Internet Res. 2004;6:e34.
- World Bank. GNI per capita: atlas method (current US\$) [http://data.worldbank.org/indicator/NY.GNP.PCAP.CD/countries, accessed 12.08.20).
- Steinberg M, Dresser LD, Daneman N, Smith OM, Matte A, Marinoff N, et al. A National Survey of Critical Care Physicians' Knowledge, Attitudes, and Perceptions of Antimicrobial Stewardship Programs. J Intensive Care Med. 2016;31:61–5.
- 8. Howard P, Pulcini C, Levy Hara G, West RM, Gould IM, Harbarth S, et al. An international cross-sectional survey of antimicrobial stewardship programmes in hospitals. J Antimicrob Chemother. 2015;70:1245–55.
- Delannoy M, Agrinier N, Charmillon A, Degand N, Dellamonica J, Leone M, et al. Implementation of antibiotic stewardship programmes in French ICUs in 2018: a nationwide cross-sectional survey. J Antimicrob Chemother. 2019;74:2106–14.
- Vidal-Cortes P, Nuvials-Casals X, Maseda-Garrido E, Sancho-Chinesta S, Suberviola-Canas B, Gonzalez-Castro R, et al. Organization of attention to infectious pathology in critical care units in Spain. Med Intensiva (Engl Ed). 2020, http://dx.doi.org/10.1016/j.medin.2020.08.002. S0210-5691(20)30263-1 [English, Spanish].
- Maechler F, Schwab F, Geffers C, Meyer E, Leistner R, Gastmeier P. Antibiotic stewardship in Germany: a cross-sectional questionnaire survey of 355 intensive care units. Infection. 2014;42:119–25.
- 12. Dyar OJ, Beovic B, Pulcini C, Tacconelli E, Hulscher M, Cookson B, et al. ESCMID generic competencies in antimicrobial prescribing and stewardship: towards a European consensus. Clin Microbiol Infect. 2019;25:13–9.
- Bassetti M, De Gaudio R, Mazzei T, Morace G, Petrosillo N, Viale P, et al. A survey on infection management practices in Italian ICUs. Crit Care. 2012;16:R221.
- 14. De Bus L, Depuydt P, Steen J, Dhaese S, De Smet K, Tabah A, et al. Antimicrobial de-escalation in the critically ill patient and assessment of clinical cure: the DIANA study. Intensive Care Med. 2020;46:1404–17.
- Ioannidis JP, Lau J. State of the evidence: current status and prospects of meta-analysis in infectious diseases. Clin Infect Dis. 1999;29:1178–85.
- Dondorp AM, Iyer SS, Schultz MJ. Critical care in resourcerestricted settings. JAMA. 2016;315:753–4.
- 17. Kett DH, Cano E, Quartin AA, Mangino JE, Zervos MJ, Peyrani P, et al. Implementation of guidelines for management of possible multidrug-resistant pneumonia in intensive care: an observational, multicentre cohort study. Lancet Infect Dis. 2011:11:181-9.
- 18. Hranjec T, Rosenberger LH, Swenson B, Metzger R, Flohr TR, Politano AD, et al. Aggressive versus conservative initiation of antimicrobial treatment in critically ill surgical patients with suspected intensive-care-unit-acquired infection: a quasi-experimental, before and after observational cohort study. Lancet Infect Dis. 2012;12:774–80.
- Lindsay PJ, Rohailla S, Taggart LR, Lightfoot D, Havey T, Daneman N, et al. Antimicrobial stewardship and intensive care unit mortality: a systematic review. Clin Infect Dis. 2019;68:748–56.
- 20. Timbrook TT, Morton JB, McConeghy KW, Caffrey AR, Mylonakis E, LaPlante KL. The effect of molecular rapid diagnostic testing on clinical outcomes in bloodstream infections: a systematic review and meta-analysis. Clin Infect Dis. 2017;64:15–23.
- Rimawi RH, Mazer MA, Siraj DS, Gooch M, Cook PP. Impact of regular collaboration between infectious diseases and critical care practitioners on antimicrobial utilization and patient outcome. Crit Care Med. 2013;41:2099–107.

- 22. Schmitt S, McQuillen DP, Nahass R, Martinelli L, Rubin M, Schwebke K, et al. Infectious diseases specialty intervention is associated with decreased mortality and lower healthcare costs. Clin Infect Dis. 2014;58:22–8.
- 23. Arena F, Scolletta S, Marchetti L, Galano A, Maglioni E, Giani T, et al. Impact of a clinical microbiology-intensive care consulting program in a cardiothoracic intensive care unit. Am J Infect Control. 2015;43:1018–21.
- 24. Paulsen J, Solligard E, Damas JK, DeWan A, Asvold BO, Bracken MB. The impact of infectious disease specialist consultation for *Staphylococcus aureus* bloodstream infections: a systematic review. Open Forum Infect Dis. 2016;3, ofw048.
- 25. Kobayashi T, Marra AR, Schweizer ML, Ten Eyck P, Wu C, Alzunitan M, et al. Impact of infectious disease consultation in patients with candidemia: a retrospective study, systematic literature review, and meta-analysis. Open Forum Infect Dis. 2020;7:ofaa270.
- Chalmers CM, Bal AM. Management of fungal infections in the intensive care unit: a survey of UK practice. Br J Anaesth. 2011;106:827–31.
- 27. World Health Organization. Global action plan on antimicrobial resistance. Geneva: WHO; 2015.
- 28. Cox JA, Vlieghe E, Mendelson M, Wertheim H, Ndegwa L, Villegas MV, et al. Antibiotic stewardship in low- and middle-income countries: the same but different? Clin Microbiol Infect. 2017;23:812-8.
- 29. Thriemer K, Katuala Y, Batoko B, Alworonga JP, Devlieger H, Van Geet C, et al. Antibiotic prescribing in DR Congo: a knowledge, attitude and practice survey among medical doctors and students. PLOS ONE. 2013;8:e55495.
- **30.** CoBaTrICE Collaboration, Bion JF, Barrett H. Development of core competencies for an international training programme in intensive care medicine. Intensive Care Med. 2006;32:1371–83.
- Buckley JD, Addrizzo-Harris DJ, Clay AS, Curtis JR, Kotloff RM, Lorin SM, et al. Multisociety task force recommendations of competencies in Pulmonary and Critical Care Medicine. Am J Respir Crit Care Med. 2009;180:290–5.
- CoBaTrICE Competencies [version 1.0.(2006)] at http://www.cobatrice.org/Data/upload/images/File/Competencies/CoBaTrICE_competencies_v1.0_2006.pdf).
- The CCT in Intensive Care Medicine Part IV. Core and Common Competencies 2019 at https://www.ficm.ac.uk/sites/default/files/cct_in_icm_part_iv_-core_and_common_competencies_2019_v2.4_final.pdf).
- 34. Hu X, Xi X, Ma P, Qiu H, Yu K, Tang Y, et al. Consensus development of core competencies in intensive and critical care medicine training in China. Crit Care. 2016;20:330.
- **35.** Kadri SS, Rhee C, Fortna GS, O'Grady NP. Critical care medicine and infectious diseases: an emerging combined subspecialty in the United States. Clin Infect Dis. 2015;61:609–14.
- Cecconi M, Kesecioglu J, Azoulay E, European Society of Intensive Care Medicine. Diversity and inclusivity: the way to multidisciplinary intensive care medicine in Europe. Intensive Care Med. 2021;47:598-601, http://dx.doi.org/ 10.1007/s00134-021-06384-4.
- Studdert DM, Mello MM, Sage WM, DesRoches CM, Peugh J, Zapert K, et al. Defensive medicine among high-risk specialist physicians in a volatile malpractice environment. JAMA. 2005;293:2609–17.
- 38. Tebano G, Dyar OJ, Beovic B, Beraud G, Thilly N, Pulcini C, et al. Defensive medicine among antibiotic stewards: the international ESCMID AntibioLegalMap survey. J Antimicrob Chemother. 2018;73:1989–96.